




# English Quarter 2 – Module 2: Tenses of the Verb



#### English – Grade 3 Alternative Delivery Mode Quarter 2 – Module 2: Tenses of the Verb First Edition, 2020

**Republic Act 8293, section 176** states that: No copyright shall subsist in any work of the Government of the Philippines. However, prior approval of the government agency or office wherein the work is created shall be necessary for exploitation of such work for profit. Such agency or office may, among other things, impose as a condition the payment of royalties.

Borrowed materials (i.e., songs, stories, poems, pictures, photos, brand names, trademarks, etc.) included in this module are owned by their respective copyright holders. Every effort has been exerted to locate and seek permission to use these materials from their respective copyright owners. The publisher and authors do not represent nor claim ownership over them.

Published by the Department of Education Secretary: Leonor Magtolis Briones Undersecretary: Diosdado M. San Antonio

Development Team of the Module			
Authors: Crishiel Mae E. Lintogonan, Junrey C. Colas, Crissel Joy Ann M. Angon,			
Mark Fil L. Tagsip			
Editors: Rizelle Grace A. Agabon, Mary Jane M.	Mahinay, Mark Fil L. Tagsip,		
Nancy P. Sumagaysay, Joyces Mae Arla	llejo, Christopher U. Gonzales		
Reviewers: Anne R. Carillo, Kristal G. Entrino, Br	yan Ephraem E. Miguel		
Illustrator: Melchor S. Aba-a, Hana Queen T. Ya	sis		
Layout Artist: Mark Fil L. Tagsip, Florendo S. Ga	alang		
Management Team: Allan G. Farnazo	Reynaldo B. Mellorida		
Mary Jeanne B. Aldeguer Ester Jean U. Pelayo			
Analiza C. Almazan Susan N. Salazar			
Ma. Cielo D. Estrada Merlyn M. Lasaca			
Manuel P. Vallejo	Nancy P. Sumagaysay		

#### Printed in the Philippines by \_\_\_\_\_

#### **Department of Education – Region XI**

Office Address: F. Torres St., Davao City

Telefax: (082) 291-1665; (082) 221-6147

E-mail Address: region11@deped.gov.ph \* lrms.regionxi@deped.gov.ph

3

# **English** Quarter 2 – Module 2: Tenses of the Verb



## Introductory Message

This Self-Learning Module (SLM) is prepared so that you, our dear learners, can continue your studies and learn while at home. Activities, questions, directions, exercises, and discussions are carefully stated for you to understand each lesson.

Each SLM is composed of different parts. Each part shall guide you step-by-step as you discover and understand the lesson prepared for you.

Pre-tests are provided to measure your prior knowledge on lessons in each SLM. This will tell you if you need to proceed on completing this module or if you need to ask your facilitator or your teacher's assistance for better understanding of the lesson. At the end of each module, you need to answer the post-test to selfcheck your learning. Answer keys are provided for each activity and test. We trust that you will be honest in using these.

In addition to the material in the main text, Notes to the Teacher are also provided to our facilitators and parents for strategies and reminders on how they can best help you on your home-based learning.

Please use this module with care. Do not put unnecessary marks on any part of this SLM. Use a separate sheet of paper in answering the exercises and tests. And read the instructions carefully before performing each task.

If you have any questions in using this SLM or any difficulty in answering the tasks in this module, do not hesitate to consult your teacher or facilitator.

Thank you.



# What I Need to Know

This module was designed and written with you in mind. It is here to help you master the tenses of the verb. The scope of this module permits it to be used in many different learning situations. The language used recognizes the diverse vocabulary levels of students. The lessons are arranged to follow the standard sequence of the course. But the order in which you read them can be changed to correspond with the textbook you are now using.

The module is subdivided into three lessons, namely:

- 1. Simple Past Tense of Regular Verbs
- 2. Actions in Simple Present Tense
- 3. Simple Future Tense

After going through this module, you are expected to form the past, present, and future forms of regular verbs; and use the past, present, and future form of regular verbs in sentences (EN3G-IId-f-3.2; EN3G-IIe-f-3.2.1.1).

Enjoy your journey. Good luck!



What I Know

Directions: Read the poem, "Our Vacation." Encircle the verbs used in the poem. Write your answer on a separate sheet of paper.

#### Our Vacation

By: Mark Fil L. Tagsip

We always go to our farm, every vacation for a sunny warm. But mama tells us this time not to come, for a virus spreads everywhere – a harm.

Before, we enjoyed the carabao's ride. We even played hide and seek and hide. However, we also helped our parents with the farm's tasks, and we planted fruit seeds for future crops.

How we wish to have a world without CoViD! In the future, we are going to hear again the humming of birds. We will go back soon to the farm that we once enjoyed, We are going to feel the normal life of nothing to avoid.

# Lesson

# Simple Past Tense of Regular Verbs

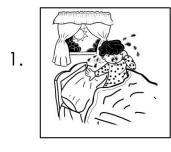
In this module, you will learn to form past tense of regular verbs and use them correctly in sentences.



# What's In

**Directions**: Name the action in the pictures and write them on a separate sheet of paper.

4.











What's New

Ask:

What time do you go to school? What do you do, so you won't be late?

**Directions**: Read the story below and answer the questions that follow on a separate sheet of paper.

### Fast Forward

By: Leah N. Bautista

"Classes will start late tomorrow." Slick jumped with joy. He said, "I need not hurry. I'll take it easy. I have lots of time to get things done." So, he played with his friends in the yard. They talked and had fun until dinner time.



"Uh-huh", Slick's father said, "Look at the clock's long minute hand. Fast forward it goes. It warns us that time flies by fast. So, do first what has to be done while you have time to do it." He cleaned the grandfather's clock, which chimed ten times.

Slick did not listen. Later, he had to move fast forward like the minute hand of the clock. He worked fast on his homework to get it done. He had to get up early and dress up quickly, hoping he would not miss the school bus. But the bus was gone so, Slick skipped breakfast and walked fast forward to school so, he would not be late. Tired and hungry Slick said, "The lesson I learned today is that we need to move fast if we just manage our time well and do first things first."

Direction: Answer the following questions.

- 1. What is the text about?
- 2. Why is Slick late for school?
- 3. What are the things that Slick has to do as a result of not listening to his father?
- 4. Are you like Slick? Why? Why not?



# What is It

- A. Read the following sentences taken from the story, "Fast Forward."
- 1. He **<u>played</u>** with his friends in the yard.
- 2. They <u>talked</u> until dinner time.
- 3. He <u>cleaned</u> the clock which chimed ten times.
- 4. He worked fast on his homework.
- 5. Slick <u>walked</u> fast forward to school.
  - What do the underlined words tell?
  - What part of speech are these underlined words?
  - When do you think these actions happen?

#### Remember:

- Verbs are words that indicate action. 'Tense' in grammar means 'time'; thus, tenses of the verb indicate the time when an action or event occurs, or when a state or process holds.
- The past tense of the verb indicates the action that happened in the past. It is usually followed by the time expressions, 'yesterday, hours ago, last month, or last week.'
- Regular verbs form their past tense by adding –d or –ed.
- We add –d when the verb ends with e.
   Examples: dance danced

She <u>danced</u> gracefully last Christmas party. smile- smiled He <u>smiled</u> at me.

- We add –ed when the verb ends with a consonant.
- Examples: work worked

He <u>worked</u> hard for his family before. walk – walked They walked from home to school yesterday.




- A. In a separate sheet of paper, write the correct past tense of the verb inside the parenthesis to complete the sentence.
  - 1. My mother (cook) dinner for us yesterday.
  - 2. He (smile) at me an hour ago.
  - 3. I love how he (paint) on the wall the other day.
  - 4. She (join) in the contest last month.
  - 5. Two days ago, Joan (move) this cabinet easily.
- B. Give the past tense of the verb as shown in the picture. Using past tense of the verb, make a sentence based on the picture.

3.

4.









# What I Have Learned

Direction: Answer the following questions in a separate sheet of paper.

- 1. What is a verb?
- 2. When do you use the past tense of the verb?
- 3. How do you form the past tense of regular verbs?



# What I Can Do

**Directions**: Write five sentences about what you did last week. Observe the correct tense of the verb. Write your answer on a separate sheet of paper.



# Assessment

2.

**Directions:** Last week, Lolo Tasyo invited Ana to visit his farm. Can you tell what Ana did on the farm based on the pictures? Write your sentences on a separate sheet of paper. Remember to use the past tense of the verb.







3.







Direction: Ask a member of your family with this question.

What did you do last summer vacation?

Write a paragraph based on their answers on a separate sheet of paper. Remember to use past tense of the verb.

#### RUBRIC

Criteria	3	2	1
Organization	Very Informative and well- organized	Somewhat informative and organized	Less informative and poorly organized
Grammar	Sentences are all in the simple past form of the verbs	Sentences are in the simple past form of the verbs with errors	Sentences have no simple past forms of the verbs

# LessonActions in Simple Present2Tense

Children like you are fond of doing different actions every day.

In this module, you will learn how to use actions in the simple present tense. This will help you in developing your speaking skills by knowing the correct usage of the verb.



What's In

**Directions**: Match the action words in column A with the picture that shows the action in column B. Write your answer on a separate sheet of paper.

 \_\_\_\_1. sing
 a.

 \_\_\_\_2. climb
 b.

 \_\_\_\_3. run
 c.

 \_\_\_\_4. sleep
 d.

 \_\_\_\_5. eat
 e.





## What's New

**Directions**: Read the story below and answer the questions that follow. Write your answer on a separate sheet of paper.

**"Kit, My Cat"** By: Junrey C. Colas



I have a cat. His name is Kit. His color is brown. He is four years old. He **keeps** rats away from our house. If he sees a rat, he **runs** after it. He meows when he **sees** a stranger in our house. He never **bites**. He **eats** everything my mother **gives** him. But he **likes** to eat meat. Whenever I come back from school, he **wags** his tail. After I finished my homework, Kit and I **play** together. Sometimes he also **jumps** and **runs** towards me. I love my cat. And he also **loves** me very much.

A. Comprehension Questions:

- 1. Who is Kit?
- 2. How old is Kit?
- 3. What did the writer like to do with Kit after doing an assignment?
- 4. Why did Kit's owner love him so much?
- 5. If you have a pet cat, what name will you give him/her? Why?



**Directions:** Fill in the correct word taken from the story to complete the sentence. Write your answer on a separate sheet of paper.

- 1. He \_\_\_\_\_ rat away from our house.
- 2. He never \_\_\_\_\_.
- 3. He also \_\_\_\_\_ and \_\_\_\_\_ towards me.
- 4. My cat \_\_\_\_\_ me very much.
- 5. After I finish my homework, kit and I \_\_\_\_\_together.

The words you filled in are verbs.

What are verbs?

When do you think the action happened?

#### Remember

- Verbs are words that indicate actions.
- The simple present tense of the verb is used to express habits, general truths, repeated actions or unchanging situations, emotions, and wishes, to give instructions or directions, and to express fixed arrangements, present or future.
- Regular verbs form their present tense by adding -s or -es.
- We add -s or es if the subject is Singular and a third person. *Examples:*

cook-cooks	She cooks everyday.
eat-eats	Carlos eats at the canteen every lunch break.
walk-walks	Marian walks to school everyday.
go-goes	He goes to church every Sunday.

• Use the original or base form of the verb if the subject is plural.

Example:


Roy and Tim <u>run</u> in the race during intramurals every year.



# What's More

Activity A.1 Supply the missing Verb!

**Directions:** Supply the appropriate action in the simple present tense to complete the sentence.





5. Flora and Luis\_\_\_\_\_ (talk) about their first day of online class.

## Activity A.2 Choose Wisely!

**Directions**: Write the correct form of the verb inside the parenthesis. Do it on a separate sheet of paper.

- 1. Mariel (drink) her milk before going to bed.
- 2. Leah and Angelica (swim) every morning.
- 3. My cat (run) very fast.
- 4. We (go) to the farm every vacation.
- 5. Marlon (eat) his breakfast early during school days.



**Directions**: Complete the paragraph. Write it on a separate sheet of paper.

In this lesson, I learned that, \_\_\_\_\_

Actions in the simple present tense are\_\_\_\_\_



Let us see what you can do.

A. Directions: Read the poem. Underline the verbs used.

"Household Chores" Who washes the dishes? Sister washes the dishes. Where is she?

She is in the kitchen. Who cooks the meals? Mother cooks the meals. Where is she?

She is in the kitchen. Who feeds the pet? Brother feeds the pet. Where is he? He is in the farm.

Who waters the plants? Father waters the plants. Where is he? He is in the garden.

B. Directions: Write a short paragraph of at least 3-5 sentences about your family's daily chores and habits. Do this on a separate sheet of paper.

#### RUBRIC

Criteria	3	2	1
Organization	Very Informative and well- organized	Somewhat informative and organized	Less informative and poorly organized
Grammar	Sentences are all in the simple present form of the verbs	Sentences are in the simple present form of the verbs with errors	Sentences have no simple present form of the verbs



## Assessment

**Directions:** Underline the correct verb to complete the sentence. Do this on a separate sheet of paper.

- 1. Jimmy (play, plays) *sipa* very well.
- 2. Anne (brush, brushes) her teeth every day.
- 3. The cows (eat, eats) the grass.
- 4. Melba (write, writes) his diary every night.
- 5. The athletes (run, runs) as fast as they can.



Let's check on what you have learned.

**Directions**: Make at least five sentences about what you do in school every day. Write the sentences on a separate sheet of paper. Remember to use the simple present form of the verb.

### RUBRIC

Criteria	3	2	1
Organization	Very Informative	Somewhat informative and	Less informative
	and well-	organized	and poorly
Grammar	organized Sentences are	Sentences are in	organized Sentences
	all in the	the simple	have no
	simple present form of the	present form of the verbs with	simple present form
	verbs	errors	of the verbs



# Simple Future Tense


Do you still remember how to write your own ending of a story?

Let's try if you do still remember!



What's In

**Directions:** Read the story below. Then, answer the questions on a separate sheet of paper.



"When will people learn to dispose of their garbage properly?" Jun exclaimed.

"What's wrong?" his brother asked.

"Our neighborhood! It seems they don't care about their surroundings. They throw their garbages everywhere. If only I have a voice in the Barangay Council. I will tell them to impose proper waste disposal," Jun said.

One day, a typhoon came causing flash flood to Jun's place. The flood worsened due to clogged drainage. The flood claimed ten innocent lives.

- 1. What do you think will happen next?
- 2. What is the possible ending for the story?

Here are possible endings for the story.

- 1. People will start proper waste disposal.
- 2. People are going to suffer from their wrong practice of waste disposal.

What have you observed?

What verbs are used?

When telling about future events and when giving predictions, we use the future tense of the verb.




What's New

Direction: Read the story below.

## "Change Will Start With Me"

by Crissel Joy Ann M. Angon



"It really saddens me to see plastic garbages scattered everywhere. It seems like people don't care about the environment. If only I can influence them. I will encourage them to observe proper waste disposal," Rico said as he arrived home from school.

"Oh, sure you can my dear. How about you set as an example to our neighborhood?" his mother responded with a smile.

"That's right, mom! I am going to start it with myself. I will follow proper waste disposal and I am going to help maintain cleanliness here, at home and in school," Rico said proudly.

Comprehension Questions

**Directions**: Encircle the letter of the correct answer. Write it on a separate sheet of paper.

1. Who is the main character in the story? a. People b. Rico c. Mom 2. Where did the story happen?

a. at home b. at school c. along the street

- 3. What made Rico sad?
  - a. to see people cleaning the streets
  - b. to see his mom work hard to earn a living
  - c. to see plastic garbages scattered everywhere
- 4. How did Rico's mom respond to his sadness?
  - a. His mom encouraged him to study hard.
  - b. His mom encouraged him to discipline himself.
  - c. His mom encouraged him to set an example for their neighborhood.
- 5. How will Rico show his care for the environment?
  - a. Rico will follow proper waste disposal and will help maintain cleanliness at home and in school.
  - b. Rico will impose a penalty for those who will not follow the proper waste disposal.
  - c. Rico will give rewards to those who will follow the proper waste disposal.



You have learned the use of simple present and simple past tense. Now, let's take a look at the simple future tense.

Simple future tense describes an action that will happen in the future. It is the verb tense that is used to talk about things that haven't happened yet.

Usually, in the simple future tense, we use "will" to indicate future and followed by the base form of a verb, or [am/is/are] + going to + [base form of a verb]. The form will be "will + verb" like "will write" or "is + going to + write like "is going to write."

Study the sentences taken from the story "Change Will Start With Me".

- 1. I will encourage them to observe proper waste disposal. This sentence used will and base form verb encourage.
- 2. I **am going to start** it by myself. This sentence used **am going to** and base form verb **start**.
- I am going to help maintain cleanliness here, at home and in school." Rico said proudly. This sentence used am going to and base form verb help.

Time markers can be used in telling future actions. The following are examples of time markers.

1. today

5. day after tomorrow

6. next week/month/year

- 2. this morning/afternoon
- 3. tonight
- 4. tomorrow

Example:

- 1. I will encourage them to observe proper waste disposal *this* <u>afternoon</u>.
- 2. I **am going to help** maintain cleanliness here, at home and school *tomorrow*.
- 3. I **will clean** my room *tonight*.
- 4. I **am going to buy** a new phone <u>*next week*</u>.
- 5. I will write a letter to my friend *<u>next month</u>*.



## Activity Complete Me, My Dear!

You know now that simple future tense describes an action that will occur in the future. It uses "will + base form of the verb" and "is/are/am going to + base form of the verb."

**Directions**: Complete the given sentences with the correct form of verbs inside the parenthesis. Write your answer on a separate sheet of paper.

- Sooner or later, people \_\_\_\_\_\_ the consequences of their actions. (realize)
- 2. Rico \_\_\_\_\_ his classmates the importance of having a clean environment next week. (tell)
- 3. He \_\_\_\_\_\_ them realize the bad effects of those garbage during heavy rains the day after tomorrow. (make)
- 4. Mother \_\_\_\_\_ Rico how to segregate waste from biodegradable to non-biodegradable tonight. (show)
- 5. Rico \_\_\_\_\_ with himself the changes he wants people to observe tomorrow. (start)

## Activity B.1 Identify Me!

**Directions**: Look at the picture below and predict what will happen next. Give at least 5 predictions and observe the use of the proper tense of the verb. Do this on a separate sheet of paper.





Direction: Answer the following questions on a separate sheet of paper.

- A. What is a simple future tense?
- B. How do you write verbs in the simple future tense?
- C. What words are used to introduce the verbs in the simple future tense?



What Could My Future Be?

**Directions:** How do you foresee your life15 years from now? Be creative and widen your aspirations as you journey to the road of the future. Write at least 5 sentences using either "will + base form of the verb" or "am + going to + base form of the verb" on a separate sheet of paper.

#### RUBRIC

Criteria	3	2	1
Organization	Very	Somewhat	Less
	Informative	informative	informative
	and well-	and organized	and poorly
	organized		organized
Grammar	Sentences are	Sentences are	Sentences
	all in the	in the simple	have no
	simple future	future form of	simple future
	form of the	the verbs with	form of the
	verbs	errors	verbs



**Directions**: Complete the sentences in the paragraph below with verbs in the simple future tense. Write your answer on a separate sheet of paper.

"Rico is an advocate of proper waste disposal. He \_\_\_\_\_ 1. (write) a letter to the Office of the Mayor about his proposal on conducting seminar-workshop in different barangays of their town next week. He \_\_\_\_\_ 2. (act) as the facilitator of the said seminarworkshop. Rico \_\_\_\_\_\_ 3. (include) in his seminar-orientation on ways to segregate garbages from biodegradable to nonbiodegradable to recyclable. He \_\_\_\_\_\_ 4. (inform) the people of the importance of Recycle, Reuse, Reduce (3Rs). Rico is optimistic that the Mayor \_\_\_\_\_\_ 5. (approve) his proposal.



# Additional Activities

**Directions**: Write 2-3 sentences on how you will take good care of our environment considering the destructions caused by human activities. Use simple future tense in your sentences. Do this on a separate sheet of paper.

#### RUBRIC

Criteria	3	2	1
Organization	Very Informative	Somewhat informative and organized	Less informative

	and well-		and poorly
	organized		organized
Grammar	Sentences are	Sentences are	Sentences
	all in the	in the simple	have no
	simple future	future form of	simple future
	form of the	the verbs with	form of the
	verbs	errors	verbs

#### Enrichment Activity

- A. Direction: Write the correct form of the verb based on time of action in each sentence.
- 1. He \_\_\_\_\_ (walk) the streets alone last night.
- 2. My mother \_\_\_\_\_ (attend) the barangay assembly on Minimum Health Standards this coming Sunday.
- 3. Mang Juan \_\_\_\_\_ (feed) his pigs early every morning.
- 4. Before every periodical exam, Lea and Rosa \_\_\_\_\_\_ (study) together at the coffee shop.
- 5. We \_\_\_\_\_ (cooperate) to the pre-emptive evacuation notice of the barangay as a preparation for the coming typhoon.
- B. Directions: Write a sentence using the time expression given and the verb that is enclosed in the parenthesis. Observe the correct tense of the verb.
- 1. last night (dance)
- 2. everyday (eat)
- 3. tomorrow (climb)
- 4. an hour ago (talk)
- 5. next week (start)

	·	
5. painted	<ol> <li>2. Slick is late in coming to school because he missed the school bus</li> <li>3. Slick had done his homework very fast, had missed the school bus, had skipped breakfast, and had walked fast to school</li> <li>4. Answer may vary.</li> </ol>	
B. J. Walked 2. prayed 4. cooked	What's New 1. It is all about time and using it wisely.	are going to taste will go back are going to taste
A. 1. cooked 2. smiled 3. painted 4. joined 5. moved	A. J. Cry 5. play 3. cook 4. clean 5. dance	planted planted poyed spreads go go
What's More	nī s'tohW	Mhat I Know



Answer Key

<b>LE350N 2</b> Additional Activity Answers may vary.	Assessment 1. plays 2. brushes 3. eat 4. writes 4. writes 7. run	What I Can Do 1. Washes 2. Cooks 4. Waters 4. Waters 4. Waters
A.2 1. drinks 2. swim 3. runs 4. go 5. eats	What's Is It 2. Bites 3. Jumpsruns 4. Loves 6. 6.	
Mhat's More A. 1 2. play 4. cries 5. talk	<ul> <li>What's New</li> <li>I. Kit is a cat</li> <li>2. Kit is tour years old</li> <li>3. The writer likes to play</li> <li>with Kit after doing her</li> <li>assignment.</li> <li>4. Kit's owner loves him so</li> <li>does a lot of things</li> <li>does a lot of things</li> <li>too,</li> <li>5. Answer may vary,</li> </ul>	<b>What's In</b> 1. d 2. e 3. d 4. C 5. b



LE55ON 3 Additional Activity Answers may vary. A. A. A. A. A. attend b. b. b. b. b. b. b. b. b. b. b. b. b.	Assessment i. will write/is going to write act act act act act act act act act act	<b>What's In</b> Answers may vary.
What I Can Do	What's More A vill realize/are going to realize 2. will make/am going to 3. will make/am going to make 4. will show/is going to show 5. will start/is going to start to start b Answers may vary.	<b>What's New</b> d .1 2. a 3. c 4. c 5. a 5. a

٦



Answer Key

# References

Department of Education, K-12 English Curriculum Guide in English. 2016. Pasig City: Department of Education.

Mil Flores Ponciano et. al., 2015. Let's Get Better in English 3 Learner's Material Pasig City: Department of Education.

Mil Flores Ponciano et. al., 2015. Let's Get Better in English 3 Teacher's Guide Pasig City: Department of Education.

Kristine Erika C. Castillo and Evelyn B. Angeles, Joy in Learning English 5 Textbook Quezon City: Vibal Group, Inc., 2016, 12.

#### For inquiries or feedback, please write or call:

Department of Education - Bureau of Learning Resources (DepEd-BLR)

Ground Floor, Bonifacio Bldg., DepEd Complex Meralco Avenue, Pasig City, Philippines 1600

Telefax: (632) 8634-1072; 8634-1054; 8631-4985

Email Address: blr.lrqad@deped.gov.ph \* blr.lrpd@deped.gov.ph